Testing the universality of historical occupational stratification structures across time and space

Paul Lambert	Stirling University, UK, paul.lambert@stirling.ac.uk
Richard Zijdeman	Utrecht University, Netherlands, R.L.Zijdeman@fss.uu.nl
Ineke Maas	Utrecht University, Netherlands, W.A.F.Maas@fss.uu.nl
Ken Prandy	Cardiff University, UK, prandyk@cardiff.ac.uk
Marco van Leeuwen	International Institute for Social History, Netherlands, mle@iisg.nl

Paper presented to the ISA RC28 Social Stratification and Mobility Spring 2006 meeting, Nijmegen, May 11-14th.

DRAFT VERSION OF 5/5/06, PLEASE DO NOTE CITE OR QUOTE WITHOUT THE AUTHORS' PERMISSION

Acknowledgements

This research was supported by an NWO research grant. We are extremely grateful to the coordinators of the research projects (cited in text) who allowed us access to the marriage record datasets used in this paper. We also wish to thank Jereon Vermunt for his provision of the IEM software package, used extensively in the work of this paper. We gratefully acknowledge Vincent Buskens and Stephanie Rosenkranz for the use of facilities of the Experimental Laboratory for Sociology and Economics (ELSE) at Utrecht University, The Netherlands.

Abstract:

In this paper we report on the estimation of a variety of 'HIS-CAM' scales of occupational stratification. The scales are estimated from marriage records collected over the period 1800-1938 in six countries: Britain, Canada, France, Germany, the Netherlands and Sweden. A dataset of approximately 400,000 marriages is collated, from which the occupation of the groom, bride, and parents of the groom and bride are given HISCO codes. The analysis proceeds by conducting 'RC-II' association models on cross-tabulations of child-to-parent occupations. These models may be estimated at a 'universal' level (a single occupational scale on the entire dataset), but they may also be estimated on subsets of data from different time periods and/or countries (a series of 'specific' occupational scales, for different countries). We find that specific occupational scale estimations are statistically favoured, and offer some revealing insights into the structure of occupational stratification in the period. Nevertheless, we also find evidence that universal occupational stratification scales are substantively parsimonious, insofar as they do a fair job of incorporating most, if not all, of the important differences in occupational stratification positions.

1. Introduction

"...what do the marriage patterns observed tell us about the social distance between classes?" (van Leeuwen and Maas 2005, p23)

The question posed above embodies a research interest shared by contemporary and historical sociologists alike. The patterns of social associations exhibited between people from different occupational or class positions are felt to be revealing about the overall structure of social distance and stratification (cf. Stewart et al 1980; Bottero 2005), and to be indicative of numerous micro-social processes influenced by social structures and inequalities (Kalmijn 1998; McPherson et al 2001). Historical analyses of occupational structures – the focus of this paper – have increasingly been able to use large scale occupational data resources in order to examine patterns of social associations between occupations, ordinarily in terms of marriage record databases. Most commonly, occupational marriage patterns are analysed in terms of the binary association between the occupation of the groom's father and the bride's father (e.g. van Leeuwen and Maas 2005; Miles and Vincent 1993). Here we use the HISCO standardised occupational coding scheme (van Leeuwen et al 2002) to compare similar occupational data patterns using large samples from six societies over the period 1800-1938 (Britain, Canada, France, Germany, the Netherlands, and Sweden).

However this paper marks a departure from - and assessment of - some of the assumptions implicit in the quotation above. Firstly, we adopt a slightly more liberal approach to the interpretation of occupational social associations through marriage, analysing the patterns between any two occupational positions which are related through intergenerational marriage connections (for instance, groom to bride's father; bride to groom's mother; etc). Table 1 gives an overview of the familial relationships encompassed in the data resources used. Moreover, whilst marriage records provide our data source, we also utilise conventional intergenerational mobility records (e.g. groom-groom's father), as well as non-consanguineous intergenerational marital connections, in order to explore the patterns of relations between occupational locations. In fact, contemporary research on occupational social associations has increasingly suggested that any measures which indicate a social connection between occupational positions – for instance, whether based upon records of marriage, friendship, and inter-generational and intra-generational mobility - is likely to indicate the same empirical structures of social distance between occupations (cf Prandy and Lambert 2003; Rytina 2000; we return to this topic in section 2 below).

Secondly, we adopt a critical perspective to the occupational structure of 'classes' implied above. By conceptualising the structure of social stratification as primarily defined by social interaction relationships (Bottero 2005; Prandy and Lambert 2003; Stewart et al 1980), we are led to the belief that occupational positions can serve themselves as indicators of relative stratification position (rather than economic determinants of the same, the implicit assumption of many uses of the term 'class'). This leads to an open – but important – question about how categorical measures of occupational difference can best be translated into indicators of relative stratification

position. On the basis of what, for us, seems overwhelming evidence that the primary (if not only) structure of stratification is one-dimensional hierarchical (cf. Rytina 2000; Prandy 1990), we support a strategy of assigning scale scores to categorical measures of occupational difference, on the basis of analyses of the frequency of social interaction positions. This strategy has had numerous implementations on contemporary survey datasets (cf Lambert and Prandy 2006; Chan and Goldthorpe 2004; Rytina 2000; Prandy 1990; Stewart et al 1980), and we are aware of a few similar activities with historical occupational records (Schumacher and Lorenzetti 2005; Maas and van Leeuwen 2005).

A neglected question in such research concerns how we should decide how many categorical measures of occupational difference we wish to scale, and how many different scales we should implement. Two *a priori* positions used during the numerous contemporary 'CAMSIS' scaling projects summarised by Lambert and Prandy (2006) have been that we should work with as fine a level of occupational disaggregation as possible; and that we should be prepared to estimate different relative locations for any different context to the occupational social associations (such as different time periods or different countries). Existing occupational classification systems have tended to represent a variety of locations in the dimensions polarised by these two positions. A selection of these are summarised schematically in figure 1. Aside from the contemporary CAMSIS scaling systems, most other social-interaction based measures of occupational scaling have, for a variety of practical and theoretical reasons, worked with a relatively small number of occupational locations (Chan and Goldthorpe 2004; Schumacher and Lorenzetti 2005, though cf. Rytina 2000).

The latter position has been referred to as the principle of 'specificity' in occupationbased social classifications (Lambert et al 2005). It may be contrasted with positions of 'universality', the claim that occupational locations are for most purposes fixed in their social meaning across time and space (cf Treiman 1977; Ganzeboom and Treiman 1996; Ganzeboom 2005). A major advantage of universalist schemes is the *ex post* comparability of terms between different eras and regions. However perhaps the majority of occupational schemes incorporate some degree of 'specificity' in their measurement, whether inherent to their design (as for instance in the CAMSIS approach), or, more commonly, in terms of their adaptation to limited specific features of the occupational structure of the given society (cf. Breen 2004). In this paper we present empirical evidence from historical data on the likely degree of universality that characterises occupational measurements of stratification structures over the nineteenth and early twentieth centuries.

The HISCO scheme (Historical International Standard Classification of Occupations, van Leeuwen et al 2002) was created to allow sociologists and historians to compare historical occupational titles from different languages, countries and time periods. It categorizes occupational titles from a growing number of countries and languages from the 18th to the early 20th centuries.

Several previous research applications have generated alternative 'univeralist' stratification schemes appropriate to the HISCO classification for the period of the nineteenth century (see also Figure 1). These include the HISCLASS (Maas and van

Leeuwen 2005) and SOCPO (van de Putte and Miles 2005) social class classifications; the linkage of HISCO with standardised routines for coding ISEI and SIOPS scales (using adaptations of the macros provided by Ganzeboom 2006); and a recent presentation on an universalist version of a social interaction based scale (HISCAM v0.1, see Maas et al 2006; the data on this scale may be downloaded from www.camsis.stir.ac.uk/hiscam). Below, we report on an effort to develop and compare alternative specific occupationally based social classification scales for HISCO codes.

<u>2. Data</u>

We work with a database of social associations between HISCO-coded occupational records spanning 6 countries (see Table 1).

In the analyses below, we estimate models on the two-way cross-tabulation between combinations of the child's and parent's occupation. We then consider a sequence of permutations of data structure as they interact with this basic cross-tabulation. As shorthand, we use the following representations:

- C Child's HISCO occupational classification (7, 10, 72, 224 or 581 categories)
- P Parent's HISCO occupational classification (7, 10, 72, 224 or 581 categories)
- N Country of origin of data (6 categories)
- M Gender of occupational combination (2 categories)
- T Time period of marriage (2 categories)

The alternative number of occupational categorisations associated with C and P is used to test the value of alternative levels of occupational detail. In all cases, we start with 5-digit HISCO occupational codes, then recode into smaller numbers of cases. The 7-, 10-, 72-, and 224- category versions, denoted respectively o1, o2, o3, o4, represent the number of categories emerging from the inbuilt HISCO structure of Major groups (o1 and o2), minor groups (o3) and 3-digit unit groups (o4) (van Leewen et al 2002). The 581- category version, denoted o5, is obtained by manually recoding the marital records whilst preserving to the maximum feasible occupational detail. This uses a working principle, favoured during contemporary CAMSIS estimations, that representation of an occupational unit group should exceed 20 cases, and if not, that group should be merged with another OUG with similar occupational properties (see Lambert and Prandy 2006).

The gender of occupational combination variable M is coded to two categories, indicating that both occupational holders are male, or that either of the two are female. This is a collapsed version of the full 4-category detail indicated in Table 1. The classification is used in order to reduce the computational demands of the model estimation process. However in further work we hope to consider alternative classifications of this measure, and also to incorporate information on the consanguinity of the occupational combinations, which are at this stage ignored.

The time period variate was used to try to approximate a single cut-point between more pre-industrialised, and more industrialised, economies. It was chosen after a descriptive review of the changing occupational distributions of the six countries over time. As measures of industrialisation, indicators that are thought to be congruent with the rise of industrialisation are often used, such as time and the declining percentage of labourers in the agricultural sector. We tried to identify a point in time when the occupational distribution shifted to one more typical of an industrialised economy. Therefore, in order to find a cut-point we also included the rise of occupation typically related to industrialisation. The cut-point between the estimated decline in the agricultural sector and the estimated increase in typically industrial occupations was used as a base to separate 'early' (less industrialised) from 'late' (more industrialised) periods. Unfortunately, this method did not work for all countries, for example due to a scarce number of typically industrial occupations.

A different division of periods for different countries was chosen: for the Netherlands and Germany, the periods were 1800-1890, and 1891-1938; for Sweden, 1800-1890 only (there was no more recent data available for Sweden); for France, 1800-1910 and 1911-1938; for Britain, 1800-1850 and 1851-1938; for Canada, 1800-1900 and 1901-1938. We do not wish to claim that these cut-points should be interpreted as definitive cut-points of industrialisation for each country, particularly, because for some countries in our analysis, the number of occupational titles is relatively small or stems from a single region. The next paragraph elaborates these and other difficulties with the data. However, we do note that there is a considerable time gap between the decline of the percentage of agricultural labourers and the increase in the percentage of labourers in typical industrial occupations. Therefore, our cut-points between 'early' and 'late' are typically later than reported in (historical) literature.

The HISCO data embraces a wealth of occupational detail, reflecting the methodological principles adopted during the development of the HISCO scheme (van Leeuwen et al 2002, p25ff). Equally, there are many problems associated with accurately understanding historical occupational data from such a range of countries and time periods (cf van Leeuwen et al 2002). As described below, our experience in working with this data has been that the most significant data problems on our resource involve:

- the uneven historical coverage of the German and Swedish records, which may conflate the understanding of national and time period differences within these two countries' data resources
- the concentration of the Canadian data into a number of particularly populous occupational categories (agricultural), leading to low representation of Canadian occupations from other positions
- the recognition that although HISCO is translated in several languages, differences in applying a code between coders from different countries may appear. For a large part of the data such differences are controlled for through extensive cross-checking between different researchers, but the process is not yet completed

As noted above, we use data from a variety of types of marital social association (consanguineous and non-consanguineous, and combining different gender relations). Moreover, we make the claim that these patterns will generalise to the social interaction structure as measured by *any* indicator of a social connection between occupational positions. Bottero (2005) summarises theoretical justifications why such

diverse relations should embody the same empirical structure of stratification, whilst Prandy and Lambert (2003) and Prandy (1994) have summarised empirical evidence for this in the British example.

It should be noted that this assumption often leads to a mistaken critique, of the apparent endogeneity of any scale estimations derived from such social association data. It may seem that scales derived from data on marriage, friendship, inter- or intragenerational mobility may not reasonably be then applied to subsequent analyses involving any of same concepts. In fact, this position indicates a fundamental misunderstanding of the nature of scale representations of categorical data structures. When a summary of metric information is mapped to a category identity, there is no logically necessary endogeneity to whatever metric source contributed to the information. That is, the scores assigned to categorical relations are overwhelmingly constrained by the information defining the categorical boundaries, rather than by the information contributing to an aggregate metric value which may be assigned to each category. There is of course a potential collinearity between such category scores and the origin metric. However, because of the empirical dominance of the categorical structures in applications such as described above, we are not aware of any previous example of scale representations of occupational data where there was evidence that such collinearity approached a problematic level of tolerance.

<u>3. Model Fit Statistics</u>

Our key question is whether the same social classifications may reasonably be applied to the same occupational categories across the range of countries and time periods over which the HISCO scheme offers coverage. In this section we report upon the statistical modelling issues involved in undertaking numerous alternative specific scale classifications. In section 4 we then evaluate the substantive properties of such alternative measures, in comparison with other alternative measures.

The various HISCAM scales reported here were estimated using implementations of widely used RC-II association statistical models (Goodman 1979), as implemented in the package IEM (Vermunt 1997). The theoretical ideas and practical implementations of this approach to measuring occupational structures of social interaction through statistical models estimated in IEM are described in detail by Lambert and Prandy (2006). The core idea is that a scaled association model can be used to estimate a set of numeric dimension scores which indicate the relative social interaction distance between different occupational unit groups, but which may reasonably be interpreted as a measure of the typical social stratification position of each occupation.

The most basic model is a universal model in which all data is combined in one table, and an association model run on the relationship between the Child's and Parent's occupations. In the shorthand of loglinear modelling (borrowing the terminology of Vermunt 1997), this may be denoted as the model C,P,ass(CP), described as model (1) in Table 2. Here, the C,P terms indicate that marginal terms account for the total distribution of childs and parents occupations, and the ass(CP) expression indicates

that scaled association values are assigned to help predict the number of occurrences of each C-P permutation.

This model may then be extended in several ways. Firstly it may incorporate alternative permutations of the N,M,T factors within the marginal and/or scaled association parts of the model. For the former, the terms act as a control for any disproportionate representation of occupations between different countries, genders or time periods. For the latter, the terms act to estimate a separate scale for different countries, genders or time periods – i.e., a series of specific scales.

The model may also be extended by incorporating further dimensional structures to the CP association (for instance, it is often informative to estimate a second dimension which is constrained to coincide with gender segregation data on the proportion of women in each occupation. Another extension to the model concerns the possibility of estimating particular parameters for specific combinations of occupations, such as diagonal (occupational inheritance) or structurally related occupations. This extension incorporates quite an extended range of model choices. Here, we present models which use a large volume of such parameters and exclude a considerable number of marital records from the analysis (61% of all records) on the grounds of being 'diagonals' or 'pseudo-diagonals'. The large volume of these exclusions concern the intergenerational farming-farming combination, but also other types of intergenerational linkage. We do not expand further here on the details of this strategy, and although the total exclusion is considerable, we would note that it is standard practice in log-linear modelling of social association patterns; and point out that the percentage here is higher than in contemporary applications almost entirely because of the disproportionate role of agricultural occupations in historical datasets. Further information on this aspect of the work is offered on email request to the authors. Finally, one further modelling possibility is the option of whether to constrain the scores estimated for children and parents to be equal on the same occupations, or whether the scores for each may be different. Table 2 lists the array of model permutations which are theoretically possible given this dataset.

Whilst Table 2 points to a vast range of potential models for our dataset, there are several practical constraints to these permutations. Firstly, the model estimations for larger numbers of occupational unit groups require substantial amount of computing time on a desktop pc (approximately 5 days per model). Secondly, data sparsity means that many of the theoretical model permutations may not be successfully identified in practice. Thus, in this paper we report upon a selected subset of the models of Table 2.

Figure 2 reports trends in the model fit statistics for selected models spanning five possible levels of occupational detail (o1, o2, o3, o4 and o5). Indications of the Log-likelihood and BIC statistics are presented, in both cases, standardised around the highest BIC and lowest log-likelihood obtained from the different models. Both measures summarise the extent to which the model structures improve our description of the data relations (the latter statistic taking some account of the relative parsimony of the explanation). The conventional interpretation of both measures is that the lower the BIC statistics, and the higher the log-likelihood statistics, the better fitting the model. However, it is important to realise that only the models within each level of occupational detail should be compared as nested (for instance, different o5 measures)

may be compared with each other, and different o1 measures with each other, but o1 and o5 may not be directly compared in this presentation).

When values within a series are compared, Figure 2 leads to a clear conclusion: in statistical terms, models with greater levels of control for specific contexts always offer greater explanatory power. Moreover, although it is not easily seen within the figure, the specific models when compared to the non-specific equivalents (such as 7n, 7m compared to 7), always offer a slightly improved fit on both measures. This is a revealing conclusion, which may not necessarily have emerged were the social interaction occupational structures identical across different countries or time periods. Nevertheless, the finding should be tempered with the consideration that, with a large sample such as used here, it is widely recognised that any meaningful model parameter is likely to lead to a reduction in BIC, regardless of the true substantive importance of the parameter (cf Breen 2004).

As indicated above, these model outputs are a selection from a number of estimations, but those estimations themselves are still at this stage some way from a complete review of all theoretical permutations. There are a number of complexities in alterative modelling specifications and convergence strategies that may be explored more fully in this evaluation. Of particular substantive interest will be to explore more examples of 'cross-classified' specific structures (ie, T*N, T*N*M, etc) which are not yet reported upon in this research. Additionally, there is much fine-tuning of scale estimations which may be attempted, particularly concentrating upon the specification of particular occupational combinations as 'diagonals' or structurally related 'pseudo-diagonals', described in section 2. Below, we report on some of the finer details of the scales encompassed by Figure 2, and we note at several points that an later, improved model estimation may be expected to bring more convincing scale scores for the relevant occupational database.

4. Substantive differences between specific occupational scales

Thus whilst there is clear evidence that there is statistical efficiency in estimating specific models, the more substantively interesting question concerns the nature of specific differences in occupational locations. In this section we examine the empirical patterns of the alternative universal and specific HIS-CAM scales. Given the large volume of alternative scales and considerations, we present selectively a number of indicative outputs. They suggest that there are many revealing differences between occupational positions in specific scales. However, they also suggest two patterns which may be taken as favouring a universalist approach: there is evidence of probable measurement error in many of the specific scale positions; and it is important to remember that much of the primary structure of social interaction patterns is shared between most specific schemes, whereas many of the specific differences are of a more particular nature.

Our strategy of enquiry which involves asking how the values derived from specific scales map on to alternative universal social classifications, whether a universal version of a HIS-CAM scale, or an alternative historical universal occupational

measure (we operationalise the SIOPS prestige scale by adapting the macros of Ganzeboom 2006; and the HIS-CLASS scheme using a macro provided by two of the authors). Figures 3-5 and Tables 3-5 all indicate alternative aspects of this comparison.

Firstly, Table 3 indicates the overall magnitude of correlation between occupational scales derived from specific models within the structure specified by Table 2, and an appropriate universal HIS-CAM scale, across three different candidate levels of occupational detail (o1, involving 7 categories; o3, involving 72; and o5, involving 581). As would normally occur, the correlations are usually higher at the lower level of occupational differentiation. Across different specific schemes, the correlations with universal scales vary considerably, from almost perfect relationships to very low associations. The interpretation of these differences is ambiguous. A lack of perfect correlation could be a good thing – indicating a genuinely important substantive difference between the occupational structures in the different contexts. Equally, a low correlation is also likely to indicate some level of measurement error or a related estimation problem (such as inappropriate dominance by pseudo-diagonal effects). Indeed, a variety of literature can be cited as evidence that the broad structure of occupational stratification does not change dramatically between specific contexts over the time period concerned (e.g. van Leeuwen and Maas 2005; Miles and Vincent 1993; Treiman 1977). For this reason, we treat correlations to a universal scale of less than 0.5 as probable evidence of flawed specific estimations. Correlations greater than 0.5, however, might be presented as evidence of genuine specificity, pending further exploration of the scale structure.

Figures 3 and 4, and Table 4, begin to provide some indication of the finer structure of occupational stratification measured by the alternative specific scales. Figure 3 indicates the relative scores assigned to HISCO major groups ('o1') across these scales. In this figure, higher values on the vertical axis indicate occupational scores interpreted as of having less relative advantage (the ordering is of course arbitrary, though in most other examples, HIS-CAM scales are coded so that higher values are associated with greater advantage). The figure shows a clear structure of stratification in social association patterns between HISCO major groups, and is interpreted as evidence that the specific HIS-CAM scales will usually (subject to estimation problems) map onto a stratification system. Equally, Figure 3 highlights some instances where particular specific scales locate occupations differently from the general pattern of other locations. German Clerks, for instance, are rated as less advantaged that Clerks in other countries or scales; German sales workers, as more advantaged.

Figure 4 and Table 4 look at some of these patterns in slightly greater detail, concentrating on the finer level of occupational differentiation of HIS-CAM scales estimated at the 'o5' level of detail (581 different OUG codes). Table 4 picks out, somewhat arbitrarily, the occupations scaled at the extremes of the various HIS-CAM scales. It indicates that these are usually different between different specific versions. However in several instances, particular occupations are located in positions which might appear substantively implausible (for instance, those highlighted with an asterisk). Again this highlights an ambiguity in these estimation strategies : these locations are probably the outcome of model estimations which don't satisfactorily account for a particular combination of structurally related occupations, but there is

no obvious criteria, except for a substantive judgement, to tell us that this is the case rather than there being a genuine difference between the occupations in each context.

Figure 4 also highlights this message of possible measurement error, by summarising all the different scores associated with the two historically specific scales derived from model (11n). We see their basic correlation with the universal HIS-CAM scale. and with each other, but we also so various patterns of divergence from this correlation. The key question is whether those divergences are substantively important, or measurement errors. Given that the entire process is essentially concerned with sampling estimations, there is necessarily some measurement error, but it is worth reminding that in conducting a metric estimation of relative stratification position or social distance, it is not theoretically problematic to tolerate some degree of uncertainty in the location of different occupations. Moreover, many of the outlying occupations of Figure 4 are occupational positions for which a theory of historical change in occupational compositions might reasonably be applied (and thus explain discrepancies in location between specific scale versions). Our position is that large gaps in scale score locations might reasonably be treated as evidence of specific patterns, but that greater attention needs to be paid to the sampling representativeness of the contributing occupations.

Lastly, Table 5 and Figure 5 focus on some more defined patterns of difference between selected specific scales. Figure 5 indicates where specific values at the major group level model (o1) indicate greater temporal or gendered differences within HISCO major groups. A 'positive premium' implies that the HIS-CAM score estimated for the major group is more advantaged on average for respectively the later time period or for female occupations, with a negative value implying the reverse – so for example, service workers have relatively higher locations in the later period, but relatively lower locations for women then for men. The value of the specific approach lies upon the claim that such differences are substantively plausible, and, moreover, interesting. At the major group level, where the sampling representation of each group within countries is good, we suggest that Figure 5 gives support to a specific approach.

Table 5 is similarly presented as possible support for a specific approach to occupational social classifications. Variations in the magnitude of correlation with universal prestige scale scores (SIOPS) and a class scheme influenced by a Weberian framework (HISCLASS) suggest possible specific differences. Moreover, the fact that the magnitude of the difference between the specific scores and universal scores is usually strongly correlated to SIOPS and HISCLASS measures suggests that at least some of the reason for specific differences has some meaningful structure.

The outputs presented focus upon the question of universality and specificity, though they also provide some evidence on our second research question, concerning the importance or otherwise of detailed occupational disaggregation. We do not present fit statistics on this question, due to the non-nested nature of the model as currently implemented, though it is anticipated that, again given the large sample size, conventional fit statistics would always favour more disaggregated data. The more important question is probably again one of the substantive value of occupational disaggregation. Firstly, Table 4 indicates a negative feature of disaggregate strategies, the possibility that they introduce uncertainty over the estimation of particular occupational locations. Equally, Table 4 and Figure 4 both indicate particular examples where occupational differences are revealed at a disaggregate level which do not coincide with more aggregate occupational classifications and thus would be obscured by them. A theoretically appealing strategy would be to propose as fine a level of occupational disaggregation in social classifications as may reasonably be supported by sample based data (although we recognise that in many research and data projects, the value added may not outstrip the data and potential measurement error costs involved, cf. Ganzeboom 2005).

Conclusions

Universalist strategies might not seem to do justice to the extended sensitivity to occupational variations applied during the development of HISCO. Firstly, they may appear crude and generalising, when historians who exploit HISCO are often interested in the minutiae of differences between occupations in the given historical and national context. Secondly, they offer little adaptation to distributional changes in occupational structures over time and between countries. These are influenced, in particular, by processes of industrialisation, which create new occupational positions, and may alter the circumstances of those in existing occupations. Indeed, there is a substantial literature which suggests evidence that the nature of occupational conditions, and the social associations between occupational positions, are subject to historical and national change (e.g. van Leeuwen and Maas 2005).

This paper has shown that multiple specific historical occupational stratification scales may readily be computed, by applying principles from the CAMSIS occupational scaling strategies to large scale historical data on intergenerational marital occupational associations. Moreover, the very process of empirically estimating and then examining these occupational intergenerational social associations provides for a revealing evaluation of the structures of social stratification inequalities in the 19th and early 20th centuries – there are many interesting research questions and theories which might be explored in an evaluation of the difference between an occupational circumstances in different contexts. Methodologically, there is a very important question about the quality of previous attempts of analysing occupational locations as indications of social stratification advantage: if there are genuine differences between contexts, and if there are genuine patterns of differences in previous analyses which have ignored such differences.

Nevertheless our evidence on the importance of specificity and of the importance of occupational disaggregation is mixed. There is clear statistical support for specific schemes, insofar as specific models capture more of the patterning of occupational social associations than universalist scales do. There are clear patterns of substantively plausible difference between different specific schemes, and substantively plausible patterns of difference between particular occupations which would have been obscured by more aggregated levels of occupational analysis.

Equally, there remain some evidence to favour a universalist approach: there is evidence of probable measurement error in many of the specific scale positions; and it is important to remember that much of the primary structure of social interaction patterns is shared between most specific schemes, whereas many of the specific differences are of a more particular nature.

The evidence of possible measurement errors in the more detailed models raises a further interesting question concerned with the standardisation of occupational coding between countries. In the estimation of CAMSIS scales for numerous contemporary national datasets, models have not usually been estimated in a pooled context (pooled between countries), because it was felt that the OUG scheme (whether a national-specific scheme or an international standard code) should best be uniquely coded within the context of the country's dataset. This refers to the stage of research involving manually recoding occupational units so that all have a reasonable level of representation (which generated the 581 categories of the 'o5' version reported in this paper). In this project, the manual recoding was done on an internationally pooled dataset; arguably, more robust results may be obtained by recoding within countries, and only later comparing scale scores for related occupations.

Future analyses may be employed to address a number of interesting questions on this data. These include further efforts in estimating and exploring alternative specific models (for instance alternative time period differences or gender patterns). However the most important further development may be an exploration of the reliability of particular occupational estimations described above, to offer an indication of the extent of possible measurement error.

Table 1: Data Sources on Inter-generational and marital connections							
Study	Year range	Median year	N Child-Parent relations (% of which consanguineous)				
		·	M-M	M-F	F-M	F-F	%cs
Netherlands							
ZA	1800-1923	1874	154251	69570	71756	52661	49
HSN	1812-1938	1895	17448	3434	4441	1813	48
Germany							
Knodel / Imhof	1800-1849	1827	364				47
(regional subsets)	1800-1849	1827	2084				50
	1800-1849	1826	490				50
	1800-1849	1829	1476				49
	1800-1938	1880	7429		419		69
France							
TRA	1803-1938	1877	54149	26981	30044	20150	50
Sweden							
DDB	1803-1889	1864	11685		7312		47
Britain							
Miles / Vincent	1839-1914	1874	19415				50
FHS	1800-1938	1873	31815	679	9464	388	51
Canada (Quebec)							
BALSAC	1800-1938	1895	488046		11636		42

Notes:

- Years refer to the year at which the marriage occurred.

- Cases indicate marriage records where HISCO occupational data was successfully coded for the relevant occupations. It is possible for the same marriage to contribute intergenerational information on more than one child-parent relation: the total sample covers 1,099,389 records of intergenerational marital associations, which are obtained from 475,919 distinct marriages.

- '%cs' refers to the percent of records within each study where the data refers to a parent and child from the same family (e.g. groom – groom's father, compared to groom-bride's father).

Sources:

LICN	Historical Complete for Netherlands, International Institute for Control History
HSN	Historical Sample of the Netherlands. International Institute for Social History
	(IISH). Amsterdam, The Netherlands. URL: <u>http://www.iisg.nl/~hsn/database/</u>
ZA	Civil Records of Zeeland. Zeeuws Archief. Middelburg, The Netherlands. URL:
	http://www.zeeuwsarchief.nl
Knodel / Imhof	Ortssippenbüchern, Germany (personal contact)
TRA	Base TRA Patrimoine. L'institut national de la recherche agronomique (INRA).
	Paris, France
DDB	Demographic Data Base. University of Umeå, Umeå, Sweden. URL:
	http://www.ddb.umu.se/index_eng.html
Miles / Vincent	Marriage records - literacy database (see Vincent 1989; Miles 1999)
FHS	Cambridge Family History Study (genealogical database, see Prandy and Bottero
	2000)
BALSAC	BALSAC population register. University of Quebec at Chicoutimi, Quebec,
	Canada. URL: http://www.uqac.ca/balsac

00000	ation patterns			
a550CI			1	
<u>Univer</u>	<u>sal scales</u>		<u>Specific so</u>	cales
Model (1) (2) (3) (4) (5) (6) (7) (8) (9) (10) (11)	Shorthand C,P,ass(CP) C; P; N; ass(C,P) C; P; N; d; ass(C,P) C; P; N; M; ass(C,P) C; P; N; CN; PN; ass(C,P) C; P; N; CN; PN; CM; PM; ass(C,P) C; P; N; M; T; ass(C,P) C; P; N; M; T; ass(C,P) C; P; N; M; T; CN; PN; CM; PM; CT; PT C; P; N; M; T; CN; PN; CM; PM; CT; PT	⁻; ass(C,P)	Model (5n) (7n) (11n) (6m) (7m) (11m) (8t) (10t) (11t) (7nm) (11nm) (11nt) (11nt) (11ntt)	Shorthand (5)+ass(CPN) (7)+ass(CPN) (5)+ass(CPM) (7)+ass(CPM) (7)+ass(CPM) (11)+ass(CPM) (8)+ass(CPT) (7)+ass(CPT) (7)+ass(CPNM) (11)+ass(CPNM) (11)+ass(CPNT) (11)+ass(CPNT) (11)+ass(CPNMT)
(i) (ii) (iii) (iv)	Further permutations: (1_o1), (2_o1), (11n_o2), etc (1a), (1b), etc (1)-[1]; (1)-[2]; (2)-[1], etc (1.1), (2.1), etc	(a) – scor Alternativ Alternativ .1 .2	No subsidiary a	P; (b) equal ell parameters limension structures, e.g: dimension ation dimension

Table 2: Selected alternative RC-II association models for social association patterns

		relations to				
	• •	roup (o1 - 7)	e	-	U.S.	up (05 – 581)
	Units	Weighted	Units	Weighted	<u>Units</u>	Weighted
HISCAM v0.1 SIOPS					0.97 0.68	0.96 0.75
	(11	nb_o1)	(11r	ıb_o3)	(11r	nb_o5)
Netherlands	0.95	0.97	0.37	0.31	0.61	0.58
Germany	0.76	0.87	0.76	0.90	0.42	0.23
France	0.94	0.96	0.83	0.86	0.54	0.78
Sweden	0.82	0.88	0.10	0.15	0.12	0.41
Britain	0.91	0.90	0.93	0.80	0.49	0.32
Canada	0.86	0.90	0.79	0.89	0.70	0.89
	(11	tb_o1)	(11t	b_o3)	(11	tb_o5)
Early	0.99	0.99	0.37	0.12	0.81	0.97
Late	0.97	0.95	0.99	0.99	0.95	0.98
	(11r	mb_o1)	(11m	nb_o3)	(11r	nb_05)
Male	0.94	0.92	0.99	0.97	0.93	0.92
Female	0.92	0.95	0.24	0.32	0.23	0.60

Most AdvantagedMost disadvantagedSpecific more advantagedSpecific more disadvantagedChemical engineerHouse servant Railway brakeman University teacherMine cagemanSecondJuniversalJuristCookMetal grindersCookSetherlandsSchool inspectorVine growerMine cagemenVine growerAuwyerFarmerMachinery fitterFarmerMachinery fitterGermany†Retail salespersonMetal moulderFine arts teacherCommercial travellerPrimary teacherCommercial travellerStenographic secretaryPlastererGrance†EngineersMotor vehicle driversCompositorSchool inspectorJuristsGlass cuttersCencial supervisorDentist**Comber filtionDanistCookDentistTailorSweden†TeacherTailorTeacherSawyerOther professionalDairy product processOther professionalCookStritan†Primary teacherFine arts teacher*Sales managerTrapperCanadaAutorBlacksmithElectrical repairmanGovernessSecretaryWeighing clerkProtective servicesChemistCanadaAutorPresserSales manager*TopperStratan†House servantPresserSecretaryMachine operatorChemical doctorPotterProtective servicesChemistSalesMatcorePotterNode coveresSecretaryMate </th <th></th> <th></th> <th></th> <th>Greatest differe</th> <th>ence to Universal</th>				Greatest differe	ence to Universal
JniversalChemical engineer DentistHouse servant Railway brakeman University teacherJuristCookMetal grindersCookSetheerlandsJuristCookMetal grindersCookSetheerlandsJuristCookMetal grindersCookSetheerlandsSchool inspectorVine growerMine cagemenVine growerLawyerFarmerMetal moulderPrimary teacherCommercial travellerPrimary teacherCommercial travellerPrimary teacherCommercial travellerRailway station masterSupervison / foremanStenographic secretaryPlastererFrance†EngineersMotor vehicle driversCompositorSchool inspectorJuristsGlass cuttersDentistTailorTeacherSweden†DentistCookDentistTailorOther professionalDairy product processOther professionalCookBritain†Primary teacherFine arts teacher*Primary teacherFine arts teacher*PointstClerkGlass cutterJuristSaltmakerCanadaInsurance clerkInstrument makerSales managerTrapperAuthorBlacksmithElectrical repairmanGovernessSecretarySales manager*/SecretaryMachine operatorChemical technicianProseerMinister of religionKnitting machine operJuristMotorBlacksmithElectrical repairmanGovernessSecretarySales manager*/ <td< th=""><th></th><th></th><th></th><th>Specific more</th><th>Specific more</th></td<>				Specific more	Specific more
JniversalDentistRailway brakeman Mine cagemanJuristLivisrity teacherMine cagemanSetherlandsJuristCookSchool inspectorVine growerLawyerFarmerGermany†Retail salespersonPrimary teacherCommercial travellerRailway station masterSupervison / foremanStenographic secretaryPlastererPrance†Clerical supervisorsDentistCookClerical supervisorsDentists*Clerical supervisorsClerical supervisorJuristsGlass cuttersVine growerTacherSweden†TeacherTeacherTailorTeacherTailorTeacherTailorTeacherOther professionalDairy product processOther professionalOffice clerkGlass cutterPrimary teacherFine arts teacher*Chrois servant*Dentist*CanadaInsurance clerkAuthorBlacksmithSecretaryWeighing clerkProtective servicesChemistChrois and clerkPresserLartySales manager*LartySude manager*LartySude manager*AuthorSales manager*SecretaryWood boatbuilderProduction managerInsurance clerkAuthorSales manager*LartySecretarySecretarySales manager*LartySecretaryModeid doctor<					uisauvaittageu
University teacherMine cagemanJuristCookNetherlandsSchool inspectorVine growerMine cagemenLawyerFarmerBermany†Retail salespersonPrimary teacherCommercial travellerRailway station masterSupervison / foremanStenographic secretaryPlastererPrance†Clerical supervisorsDentistsGlass cuttersClerical supervisorsDentists*Clerical supervisorsDentists*Clerical supervisorsDentists*JuristsGlass cuttersJuristsCookDentistCookDentistCookOther professionalDairy product processOther professionalDairy product processOther professionalDentist*Saltain†House servant*Office clerkGlass cutterPrimary teacherFine arts teacher*Stritain†Insurance clerkAuthorBlacksmithSecretarySales managerTypistMachine operatorAuthorSales manager*SecretarySales manager*SecretarySales managerModeial doctorPoductive servicesMultistWood boatbuilderProduction managerInsurance clerkAuthorSales manager*SecretarySales manager*CanadaSecretarySecretarySales manager*SecretarySales manager*CandaSecretary<	Iniversal	Dentist	Railway brakeman		
NetherlandsSchool inspector LawyerVine grower FarmerMine cagemen Machinery fitterVine grower FarmerGermany†Retail salesperson Primary teacher Railway station masterMetal moulder Commercial traveller Supervisor / foremanFine arts teacher Primary teacher Commercial traveller Stenographic secretaryMetal moulder Primary teacher Commercial traveller Commercial traveller Stenographic secretaryMetal moulder Primary teacher Commercial traveller Stenographic secretaryFrance†Clerical supervisors Lengineers JuristsDentist* Cook CookClerical supervisor Metal smelterDentist* Minister of religionSweden†Dentist TeacherCook TeacherDentist Tailor TeacherTailor Teacher Other professional Office clerkDentist* Glass cutterTailor TeacherBritain†Primary teacher Primary teacherFine arts teacher* Dentist* Dentist*Primary teacher Sales manager Trapper JuristInstrument maker Glass cutterGlass cutterCanadaInsurance clerk Author SecretaryInstrument maker Sales manager* Protective servicesInstrument maker ChemistCarlyJurist Machine operator TypistSales manager*bro Nucleicle kay Nucleicle loaderMinister of religion Nucleicle house servantAude ComparisoPotterProtective services Nucleicle cherician Protective servicesKnitting machine op House servantCanadaJurist Medical doctorPotterMinister of religion Production manager Nucleicle loader </td <td>Smversur</td> <td>University teacher</td> <td>Mine cageman</td> <td></td> <td></td>	Smversur	University teacher	Mine cageman		
LawyerFarmerMachinery fitterFarmerGermany↑Retail salesperson Primary teacher Railway station masterMetal moulder Commercial traveller Supervison / foremanFine arts teacher Primary teacher Compositor Motor vehicle drivers Compositor Metal smelterMetal moulder Compositor Metal smelterMetal moulder Primary teacher PlastererFrance↑Elegineers JuristsDentists* Glass cuttersClerical supervisor Compositor Metal smelterDentist* Minister of religionSweden↑Teacher Teacher Other professionalCook Dentist Dairy product processDentist Teacher Other professionalTeacher Dentist* Sales manager DuristTailor TeacherBritain↑House servant* Office clerkDentist* Office clerkPrimary teacher* Glass cutterFine arts teacher* Dentist* Sales manager DuristInstrument maker Sales manager DuristInstrument makerCanadaAuthor MutorBlacksmith BlacksmithElectrical repairman SecretaryFresser SecretaryInsurance clerk Machine operatorLateJuristWood boatbuilder Hot rollerMinister of religion Machine operatorKnitting machine oper Wood boatbuilderJuristSecretary Machine operatorMinister of religion Hot rollerKnitting machine oper Wood boatbuilderLateSecretary Machine operatorMinister of religion Hot rollerKnitting machine oper Wood boatbuilderLateSecretary Machine operatorHouse servant Hot rollerWood boatbuilder<		Jurist	Cook	Metal grinders	Cook
Germany†Retail salesperson Primary teacher Railway station masterMetal moulder Commercial traveller Supervison / foremanFine arts teacher Primary teacher Stenographic secretaryMetal moulder Commercial traveller Stenographic secretaryTrance†Clerical supervisors Engineers JuristsDentists* Glass cuttersClerical supervisor Motor vehicle drivers Gass cuttersClerical supervisor Compositor Metal smelterDentist* School inspector Metal smelterSweden†Dentist Teacher Other professionalCook Dairy product processDentist Teacher Other professionalTailor Dentist* Dentist* Dentist*Britain†Primary teacher Teacher Office clerkFine arts teacher* Tailor Dentist*Primary teacher Sales manager JuristFine arts teacher* Sales manager JuristFine arts teacher* Sales manager Sales manager JuristFine arts teacher* Sales manager Sales manager Trapper JuristInstrument maker Sales manager Sales manager Protective servicesInstrument maker Commercial travellerCanadaInsurance clerk Author SecretaryInsurance clerk Weighing clerkInsurance clerk PresserInsurance clerk Machine operatorPresser ChemistCarlyJurist Wood boatbuilder Medical doctorPresserMinister of religion Wood boatbuilder Production manager Insurance clerkKnitting machine oper. Moine operatorMinister of religion Moine operatorKnitting machine oper. Moine operatorJurist MaleSecretary Medical doctorHouse servant Vehicle loader	Netherlands	School inspector	Vine grower	Mine cagemen	Vine grower
Germany†Primary teacher Railway station masterCommercial traveller Supervison / foremanPrimary teacher Stenographic secretaryCommercial traveller PlastererGrance†Clerical supervisors JuristsDentists* Glass cuttersClerical supervisor Compositor Metal smelterDentist* Minister of religionWeden†Dentist Teacher Other professionalCook Dairy product processDentist Teacher Other professionalTailor Dentist* Teacher Other professionalDentist Dairy product processTailor TeacherBritain†Primary teacher Office clerkFine arts teacher* Glass cutterPrimary teacher Minister of religionFine arts teacher* Sales manager JuristPrimary teacher Sales manager Primary teacherCanadaInsurance clerk Author SecretaryInsurance clerk Weighing clerkInsurance clerk PresserInsurance clerk Insurance clerkPresser Secretary Machine operatorCarlyJuristSales manager* Protective services Protective servicesPresser Auchine operatorAuteJuristWood boatbuilder Production managerMinister of religion Machine operatorAnaleSecretary PoticiHouse servant PotierWinder Production managerJuristSecretary PoticiHouse servantWinder Production managerAnaleSecretary PoticiHouse servantWinder Potici managerJuristSecretary PoticiHouse servantWinder Production managerAnaleSecretary Potist<		Lawyer	Farmer	Machinery fitter	Farmer
Railway station masterSupervison / foremanStenographic secretaryPlasterer'rance †Clerical supervisorsDentists*Clerical supervisorDentist*'rance †EngineersMotor vehicle driversCompositorSchool inspectorJuristsGlass cuttersMetal smelterMinister of religionweden †DentistCookDentistTailorTeacherTailorTeacherSawyerOther professionalDairy product processOther professionalCookPrimary teacherFine arts teacher*Primary teacherFine arts teacher*Primary teacherFine arts teacher*Primary teacherFine arts teacher*Britain †House servant*Dentist*Sales managerTrapperOffice clerkGlass cutterJuristSaltmakerCanadaAuthorBlacksmithElectrical repairmanGovernessSecretaryWeighing clerkProtective servicesChemist'anadaJudgeKnitting machine operMinister of religionHouse servantJuristWood boatbuilderHouse servantHouse servant'anteJudgeKnitting machine operMinister of religionKnitting machine opJuristWood boatbuilderProduction managerInsurance clerkSecretary'anteSecretaryHouse servantWinderGovernessJuristVehicle loaderSeverHouse servantHouse servant'anteSecretaryHouse servant<		Retail salesperson	Metal moulder	Fine arts teacher	Metal moulder
Prance↑ Clerical supervisors Engineers Jurists Dentists* Motor vehicle drivers Glass cutters Clerical supervisor Compositor Metal smelter Dentist* School inspector Minister of religion weden↑ Dentist Cook Dentist Tailor weden↑ Teacher Tailor Teacher Sawyer Other professional Dairy product process Other professional Cook Primary teacher Fine arts teacher* Primary teacher Fine arts teacher* House servant* Dentist* Sales manager Trapper Office clerk Instrument maker Glass cutter Instrument maker Canada Author Blacksmith Electrical repairman Governess Secretary Weighing clerk Presser Secretary Machine operator Chemical technician House servant Moor boatbuilder House servant House servant Author Sales manager* Secretary Machine operator Chemical technician House servant Chemical doctor Potter Production manager Insurance clerk Presser Secretary Sales servant Minister of religion Knitting machine oper Matical doctor Potter Production manager Insurance clerk Male <td>Germany†</td> <td>Primary teacher</td> <td>Commercial traveller</td> <td>Primary teacher</td> <td>Commercial travelle</td>	Germany†	Primary teacher	Commercial traveller	Primary teacher	Commercial travelle
Trance↑Engineers JuristsMotor vehicle drivers Glass cuttersCompositor Metal smelterSchool inspector Minister of religionweden↑DentistCookDentistTailor TeacherTeacher Other professionalDentistTailor Teacherother professionalDairy product processOther professionalCookCookBritain↑Primary teacherFine arts teacher* Office clerkPrimary teacherFine arts teacher* Sales managerFine arts teacher* Trapper JuristCanadaInsurance clerkInstrument maker BlacksmithGlass cutterInstrument maker Electrical repairman SecretaryGoverness ChemistCarlyInsurance clerkPresser Sales manager* Protective servicesInsurance clerk PresserPresser SecretaryLateJudge JuristKnitting machine oper. Wood boatbuilder PotterMinister of religion Hot rollerKnitting machine oper. Moch boatbuilder 		Railway station master	Supervison / foreman	Stenographic secretary	Plasterer
JuristsGlass cuttersMetal smelterMinister of religionweden↑DentistCookDentistTailorTeacherTailorTeacherSawyerOther professionalDairy product processOther professionalCookprinary teacherFine arts teacher*Primary teacherFine arts teacher*pritain↑Primary teacherFine arts teacher*Primary teacherCffice clerkGlass cutterJuristSales managerCanadaInsurance clerkInstrument makerGlass cutterCanadaInsurance clerkPresserInsurance clerkAuthorBlacksmithElectrical repairmanGovernessSecretaryWeighing clerkProtective servicesChemistCarlySecretarySales manager*SecretaryMachine operatorAuthorJudgeKnitting machine oper.Minister of religionKnitting machine oper.ArateJuristWood boatbuilderHot rollerWood boatbuilderAuthorSecretaryHouse servantWinderGovernessArateJuristWood boatbuilderProduction managerInsurance clerkArateSecretaryHouse servantWinderGovernessArateSecretaryHouse servantWinderGovernessArateSecretaryHouse servantWinderHouse servantArateSecretaryHouse servantProduction managerInsurance clerkArateSecretaryHouse servan		Clerical supervisors	Dentists*	Clerical supervisor	Dentist*
weden↑Dentist Teacher Other professionalCook Tailor Dairy product processDentist Teacher Other professionalTailor Cookbritain↑Primary teacher House servant* Office clerkFine arts teacher* Glass cutterPrimary teacher JuristFine arts teacher* Sales manager JuristFine arts teacher* Sales manager JuristCanadaInsurance clerk Author SecretaryInstrument maker Blacksmith Weighing clerkGlass cutterInstrument maker Floe curkCarlyInsurance clerk SecretaryPresser Sales manager* Protective servicesInsurance clerk ChemistPresser SecretaryLarlyJudge JuristKnitting machine oper. Wood boatbuilderMinister of religion Production manager Hor roll Chemical technicianKnitting machine oper. House servantJudge JuristKnitting machine oper. ProtecrMinister of religion Production manager Insurance clerkJudge JuristHouse servant Wood boatbuilderWinder Production manager Production manager Insurance clerkJalaeSecretary SecretaryHouse servant Railway brakeman Vehicle loaderWinder SewerGaustSecretary House servantPatern maker* House servantJeanstPatern maker* House servantPatern maker* House servantMalt cooker*Wooden model maker Wooden model makerPatern maker* Engineer	'rance†	Engineers	Motor vehicle drivers	Compositor	School inspector
weden †Teacher Other professionalTailor Dairy product processTeacher Other professionalSawyer CookBritain †Primary teacherFine arts teacher* House servant* Office clerkPrimary teacherFine arts teacher* Sales manager JuristPrimary teacherFine arts teacher* Sales manager JuristFine arts teacher* Sales manager JuristCanadaInsurance clerk Author SecretaryInstrument maker BlacksmithGlass cutterInstrument maker Electrical repairman Protective servicesGoverness PreserCarlyInsurance clerk SecretaryPresser Sales manager* Machine operatorInsurance clerk Chemical technicianPresser House servantJudge JuristKnitting machine oper. Wood boatbuilder PotectMinister of religion Hot roller Production managerKnitting machine op RovernessJulge Malt cooker*House servant Vehicle loaderWinder Sewer Patern maker*Governess Patern maker* House servant		Jurists	Glass cutters	Metal smelter	Minister of religion
Other professionalDairy product processOther professionalCookPrimary teacherFine arts teacher*Primary teacherFine arts teacher*Primary teacherHouse servant*Dentist*Sales managerTrapperOffice clerkGlass cutterJuristSaltmakerCanadaInsurance clerkInstrument makerGlass cutterInstrument makerCanadaSecretaryWeighing clerkProtective servicesChemistSecretaryWeighing clerkProtective servicesChemistFarlySecretarySales manager*SecretaryMachine operatorAuthorSales manager*SecretaryMachine operatorJuristMachine operatorChemical technicianHouse servantJuristWood boatbuilderHot rollerWood boatbuilderJuristMolical doctorPotterProduction managerInsurance clerkAlaleSecretaryHouse servantWinderGovernessJuristWood boatbuilderPaper box makerAuxillary nurseJuristVehicle loaderSewerHouse servantPattern maker*Leather cutterPattern maker*Decorator*Pattern maker*Mat cooker*Wooden model makerMalt cooker*Engineer					
Primary teacherFine arts teacher*Primary teacherFine arts teacher*Britain†Primary teacherFine arts teacher*Sales managerTrapperOffice clerkDentist*Sales managerTrapperJuristInsurance clerkInstrument makerGlass cutterInstrument makerCanadaInsurance clerkInstrument makerBlacksmithElectrical repairmanGovernessSecretaryWeighing clerkProtective servicesChemistCarlyInsurance clerkPresserInsurance clerkPresserSecretarySales manager*SecretaryMachine operatorChemical technicianHouse servantHouse servantHouse servantJudgeKnitting machine oper.Minister of religionKnitting machine oper.JuristWood boatbuilderProduction managerInsurance clerkMalt cooker*PotterPattern maker*Leather cutterPattern maker*Leather cutterPattern maker*Decorator*'emale†Malt cooker*Wooden model makerMalt cooker*Engineer	weden†			i	•
Britain†House servant* Office clerkDentist* Glass cutterSales manager JuristTrapper SaltmakerZanadaInsurance clerkInstrument makerGlass cutterInstrument makerZanadaAuthorBlacksmithElectrical repairman Protective servicesGovernessSecretaryWeighing clerkProtective servicesChemistZarlySecretarySales manager* SecretarySecretarySales manager* Protective servicesPresserLarlyInsurance clerkPresserInsurance clerkPresserJudgeKnitting machine operatorChemical technicianHouse servantJudgeKnitting machine operMinister of religionKnitting machine oper Vood boatbuilderJuristWood boatbuilderHot rollerWood boatbuilderMedical doctorPotterProduction managerInsurance clerkMaleSecretaryRailway brakeman DentistPaper box makerAuxillary nurse SewerPattern maker*Leather cutterPattern maker*Decorator*Malt cooker*Wooden model makerMalt cooker*Engineer		Other professional	Dairy product process	Other professional	Cook
Office clerkGlass cutterJuristSaltmakerJanadaInsurance clerkInstrument makerGlass cutterInstrument makerCanadaAuthorBlacksmithElectrical repairmanGovernessSecretaryWeighing clerkProtective servicesChemistCarlyInsurance clerkPresserInsurance clerkPresserCarlySecretarySales manager*SecretaryMachine operatorChemical technicianHouse servantChemical technicianHouse servantJuristWood boatbuilderHot rollerWood boatbuilderMedical doctorPotterProduction managerInsurance clerkMaltSecretaryHouse servantWinderGovernessMaltChemical engineerRailway brakemanPaper box makerAuxillary nursePattern maker*Leather cutterPattern maker*Decorator*Malt cooker*Wooden model makerMalt cooker*Engineer				Primary teacher	Fine arts teacher*
CanadaInsurance clerkInstrument makerGlass cutterInstrument makerCanadaAuthorBlacksmithElectrical repairmanGovernessSecretaryWeighing clerkProtective servicesChemistCarlyInsurance clerkPresserInsurance clerkPresserCarlySecretarySales manager*SecretaryMachine operatorTypistMachine operatorChemical technicianHouse servantJudgeKnitting machine oper.Minister of religionKnitting machine oper.JuristWood boatbuilderHot rollerWood boatbuilderMedical doctorPotterProduction managerInsurance clerkMaleSecretaryHouse servantWinderGovernessMalePattern maker*Leather cutterPattern maker*Decorator*'emale†Malt cooker*Wooden model makerMalt cooker*Engineer	Britain†			-	••
CanadaAuthorBlacksmithElectrical repairmanGovernessSecretaryWeighing clerkProtective servicesChemistCarlyInsurance clerkPresserInsurance clerkPresserSecretarySales manager*SecretaryMachine operatorTypistMachine operatorChemical technicianHouse servantJudgeKnitting machine oper.Minister of religionKnitting machine opJuristWood boatbuilderHot rollerWood boatbuilderMedical doctorPotterProduction managerInsurance clerkMaltSecretaryHouse servantWinderGovernessMaltPotterPattern maker*Leather cutterPattern maker*Decorator*Yemale†Malt cooker*Wooden model makerMalt cooker*Engineer		Office clerk	Glass cutter	Jurist	Saltmaker
SecretaryWeighing clerkProtective servicesChemistCarlyInsurance clerkPresserInsurance clerkPresserSecretarySales manager*SecretaryMachine operatorTypistMachine operatorChemical technicianHouse servantJudgeKnitting machine oper.Minister of religionKnitting machine opJutistWood boatbuilderHot rollerWood boatbuilderMedical doctorPotterProduction managerInsurance clerkMaltSecretaryHouse servantWinderGovernessMaltChemical engineerRailway brakeman DentistPaper box makerAuxillary nurse SewerPattern maker*Leather cutterPattern maker*Decorator*Malt cooker*Wooden model makerMalt cooker*Engineer		Insurance clerk	Instrument maker	Glass cutter	Instrument maker
LarlyInsurance clerkPresserInsurance clerkPresserSales manager*SecretaryMachine operatorMachine operatorTypistMachine operatorChemical technicianHouse servantJudgeKnitting machine oper.Minister of religionKnitting machine oper.JuristWood boatbuilderHot rollerWood boatbuilderMedical doctorPotterProduction managerInsurance clerkMaleSecretaryHouse servantWinderGovernessMalePattern maker*Leather cutterSewerHouse servantPattern maker*Wooden model makerMalt cooker*Engineer	Canada	Author	Blacksmith	Electrical repairman	Governess
SarlySecretary TypistSales manager* Machine operatorSecretary Chemical technicianMachine operator House servantJudgeJudgeKnitting machine oper. JuristMinister of religionKnitting machine op Wood boatbuilder Hot rollerMinister of religionKnitting machine op Wood boatbuilder Production managerMachine operatorSecretaryMinister of religionKnitting machine op Wood boatbuilder Production managerMachine operatorPotterProduction managerInsurance clerkMaltSecretaryHouse servantWinderGovernessMalt cooker*Vehicle loaderSewerHouse servantYemale†Malt cooker*Wooden model makerMalt cooker*Engineer		Secretary	Weighing clerk	Protective services	Chemist
Typist Machine operator Chemical technician House servant ate Judge Knitting machine oper. Minister of religion Knitting machine op Jurist Wood boatbuilder Hot roller Wood boatbuilder Medical doctor Potter Production manager Insurance clerk Iale Secretary House servant Winder Governess Dentist Vehicle loader Sewer House servant Pattern maker* Leather cutter Pattern maker* Decorator* emale† Malt cooker* Wooden model maker Malt cooker* Engineer		Insurance clerk	Presser	Insurance clerk	Presser
Judge Knitting machine oper. Minister of religion Knitting machine op Jurist Wood boatbuilder Hot roller Wood boatbuilder Medical doctor Potter Production manager Insurance clerk Male Secretary House servant Winder Governess Chemical engineer Railway brakeman Paper box maker Auxillary nurse Dentist Vehicle loader Sewer House servant Yemale† Malt cooker* Wooden model maker Malt cooker* Engineer	arly	Secretary	Sales manager*	Secretary	Machine operator
JuristWood boatbuilderHot rollerWood boatbuilderMedical doctorPotterProduction managerInsurance clerkMaleSecretaryHouse servantWinderGovernessMaleChemical engineerRailway brakemanPaper box makerAuxillary nurseDentistVehicle loaderSewerHouse servantPattern maker*Leather cutterPattern maker*Decorator*Malt cooker*Wooden model makerMalt cooker*Engineer		Typist	Machine operator	Chemical technician	House servant
Medical doctor Potter Production manager Insurance clerk Image: Medical doctor Potter Production manager Insurance clerk Image: Medical doctor Secretary House servant Winder Governess Image: Medical engineer Railway brakeman Paper box maker Auxillary nurse Dentist Vehicle loader Sewer House servant Pattern maker* Leather cutter Pattern maker* Decorator* emale† Malt cooker* Wooden model maker Malt cooker* Engineer		Judge	Knitting machine oper.	Minister of religion	Knitting machine op
Secretary House servant Winder Governess Male Chemical engineer Railway brakeman Paper box maker Auxillary nurse Dentist Vehicle loader Sewer House servant Pattern maker* Leather cutter Pattern maker* Decorator* Yemale† Malt cooker* Wooden model maker Malt cooker* Engineer	ate	1		1	
Male Chemical engineer Railway brakeman Paper box maker Auxillary nurse Dentist Vehicle loader Sewer House servant Pattern maker* Leather cutter Pattern maker* Decorator* Yemale† Malt cooker* Wooden model maker Malt cooker* Engineer		Medical doctor	Potter	Production manager	Insurance clerk
Dentist Vehicle loader Sewer House servant Pattern maker* Leather cutter Pattern maker* Decorator* emale† Malt cooker* Wooden model maker Malt cooker* Engineer		-		1	
Pattern maker* Leather cutter Pattern maker* Decorator* emale† Malt cooker* Wooden model maker Malt cooker* Engineer	Iale	-			•
'emale† Malt cooker* Wooden model maker Malt cooker* Engineer		Dentist	Vehicle loader	Sewer	House servant
Commercial artist* Decorator* Railway brakeman Biochemist	'emale†				-

* Occupational scores with high standardised residuals, anticipated to be the product of estimation errors / 'pseudo-diagonal' relations.

[†] The specific scale estimations for Germany, Sweden, Britain, France and Females at the 5-digit level are not considered here to require further treatments before being considered to be reliable measures of occupational stratification (see table 3).

	correlation*100	E	Eta*100
	Weighted by tota	l population	
Total	Universal-Spec*	Total	Universal-Spec*
75		76	
51	-28	77	77
27	60	32	60
66	-50	70	59
11	-57	62	71
1	-47	49	63
67	-2	80	46
74	75	75	76
74	-25	77	33
62	34	71	62
25	-71	45	76
	75 51 27 66 11 1 67 74 74 74 62	75 $51 -28$ $27 60$ $66 -50$ $11 -57$ $1 -47$ $67 -2$ $74 75$ $74 -25$ $62 34$	$\begin{array}{cccccccccccccccccccccccccccccccccccc$

Table 5: Correlations between HIS-CAM schemes and SIOPS and

- Universality –Specif	lected occupational schemes in c icity (horizontal) onal unit groups (OUG) (vertica	
Universal	Speci	fic
Historical schemes (linked to HISCO)	Historical schemes (linked to HISCO)	Contemporary schemes (social distance measures)
	Low number of OUGs	
SOCPO	Schumacher & Lorenzetti 2005	
HISCLASS	(Switzerland only)	
{HIS-CAM*}	{HIS-CAM*}	
{HIS-CAM*}	{HIS-CAM*}	Chan & Goldthorpe 2004
{HIS-CAM*} <u>SIOPS</u>	{HIS-CAM*}	
ISEI		Rytina 2000
HISCAM (v0.1)	{HIS-CAM*}	CAMSIS
	High number of OUGs	
Scales evaluated in this p	paper	



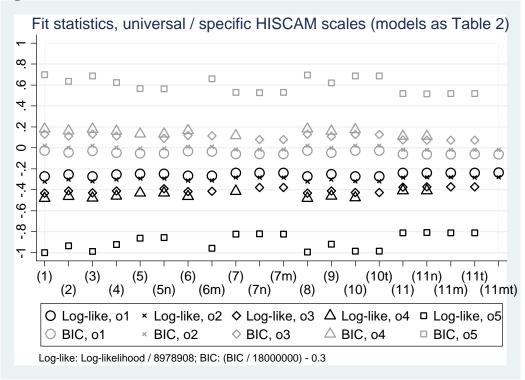
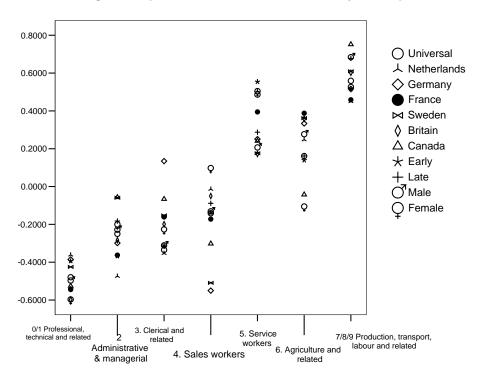


Figure 3: Specific scale score for HISCO Major Groups



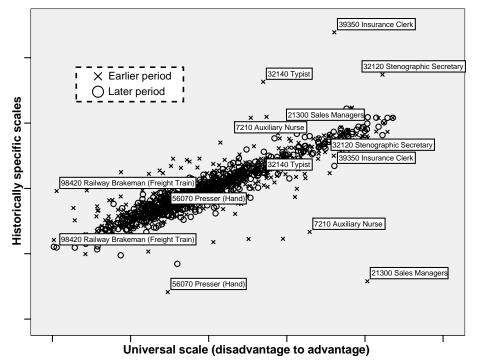


Figure 4: Universal to Historical-specific scale scores, HISCO unit groups

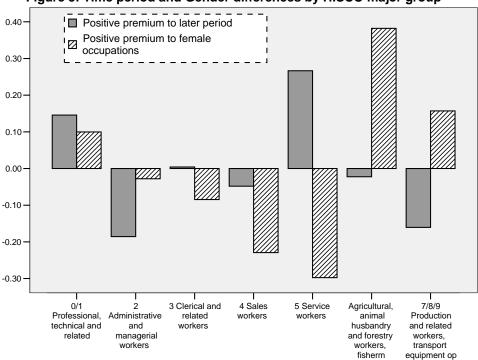


Figure 5: Time period and Gender differences by HISCO major group

References

Bottero, W. (2005) Stratification: Social Division and Inequality. London: Routledge.

Breen, R. (ed) (2004). Social Mobility in Europe. Oxford: Oxford University Press.

Chan, T.W. and Goldthorpe, J.H. (2004) "Is There a Status Order in Contemporary British Society?" *European Sociological Review*. 20(5), 383-401.

Ganzeboom H.B.G. (2006) *Tools for Deriving Status Measures from ISK0-88 and isco68*. <u>http://home.fsw.vu.nl/~ganzeboom/PISA/</u> Utrecht: Utrecht University.

Ganzeboom, H.B.G. (2005) "On the Cost of Being Crude: A comparison of detailed and coarse occupational coding on the ISSP 1987 data" In Hoffmeyer-Zlotnik, J.H-P. and Harkness, J. *Methodological Aspects in Cross-National Research*. Manheim: ZUMA Nachrichten Spezial.

Ganzeboom, H.B.G. and Treiman, D.J. (1996) "Internationally comparable measures of occupational status for the 1988 International Standard Classification of Occupations" *Social Sciences Research*. 25,201-235.

Goodman, L.A. (1979) "Simple models for the analysis of association in cross-classifications having ordered categories". *Journal of the American Statistical Association* 74, 537-552.

Kalmijn, M. (1998) Intermarriage and homogamy: Causes, patterns, trends. Annual Review of Sociology 24, 395-421.

Lambert, P.S., Prandy, K. and Bergman, M.M. (2005) "Specificity and Universality in Occupation-Based Social Classifications." Paper presented to the first meeting of the *European Association for Survey Research*, Barcelona, 18-22 July 2005. (http://www.easr.upf.edu/).

Lambert, P.S. and Prandy, K. (2006) CAMSIS project webpages. , <u>http://www.camsis.stir.ac.uk/</u> Stirling: Stirling University.

Maas, I. and van Leeuwen, M.H.D. (2005) "Total and Relative Endogamy by Social Origin: A first international comparison of changes in marriage choices during the nineteenth century". In van Leeuwen, M.H.D. et al (eds) *Marriage Choices and Class Barriers: Social Endogamy in History*. Cambridge: Cambridge University Press (special Edition of *International Review of Social History Supplements*).

Maas, I., Lambert, P.S., Zidjeman, R., Prandy, K. and van Leeuwen, M. (2006) "HIS-CAM - The derivation then implementation of an historical occupational stratification scale." Paper presented to the *Sixth European Social Science History Conference*, RAI, Amsterdam, 22-25 March 2006.

McPherson, M., Smith-Lovin, L. and Cook, J.M. (2001) Birds of a Feather: Homophily in Social Networks. *Annual Review of Sociology* 27, 415-444.

Miles, A. (1999) Social Mobility in Nineteenth- and Early Twentieth-Century England. Basingstoke: Palgrave.

Miles, A. and Vincent, D. (1993) Building European Society: Occupational Change and Social mobility in Europe, 1840-1940. Manchester: Manchester University Press.

Prandy, K. (1990) "The Revised Cambridge Scale of Occupations". Sociology. 24(4)629-655.

Prandy, K. (1994) "Similarities of Life-Style and the Occupations of Women." In Crompton, R. and Mann, M. *Gender and Stratification*, 2nd edition. Cambridge: Polity Press.

Prandy, K. and Bottero, W. (2000) "Social Reproduction and Mobility in Britain and Ireland in the Nineteenth and Early Twentieth Centuries" *Sociology*. 34(2)265-281.

Prandy, K. and P.S. Lambert (2003) "Marriage, Social Distance and the Social Space: An alternative derivation and validation of the Cambridge Scale," *Sociology* 37 (3): 397-411.

Rytina, S. (2000) "Is occupational mobility declining in the United States?," *Social Forces* 78 (4): 1227-1276.

Schumacher, R. and Lorenzetti, L. (2005) "We have no proletariat': Social Stratification and Occupational Homogamy in Industrial Switzerland, Winterthur 1909/10-1928". In van Leeuwen, M.H.D. et al (eds) *Marriage Choices and Class Barriers: Social Endogamy in History*. Cambridge: Cambridge University Press (special Edition of *International Review of Social History Supplements*).

Stewart, A., Prandy, K. and Blackburn, R.M. (1980) Social Stratification and Occupations. London: MacMillan.

Treiman, D.J. (1977). Occupational Prestige in Comparative Perspective. New York: Academic Press.

Van de Putte, B. and Miles, A. (2005) "A class scheme for historical occupational data. The analysis of marital mobility in industrial cities in 19th Century Flanders and England". *Historical Methods*. 38(2)61-92.

van Leeuwen, M.H.D. and Maas, I. (2005) "Endogamy and Social Class in History: An Overview". In van Leeuwen, M.H.D. et al (eds) *Marriage Choices and Class Barriers: Social Endogamy in History*. Cambridge: Cambridge University Press (special Edition of *International Review of Social History Supplements*).

Van Leeuwen, M.H.D., Maas, I. and Miles, A. (2002) *Historical International Standard Classification* of Occupations. Leuven: Leuven University Press.

Vermunt, J.K. (1997) *IEM : A general program for the analysis of categorical data*, Tilburg, Netherlands: Tilburg University.

Vincent, D. (1989) *Literacy and Popular Culture: England 1750-1914*. Cambridge: Cambridge University Press.